

### SAY HELLO TO THE NEXT GENERATION

Jabra Stealth takes *Bluetooth*® headsets to the next level by being the first to incorporate the breakthrough microPOWER battery technology which allows for a significantly smaller design, longer talk time and a better comfort experience.

Your remote access to Siri / Google Now voice assistant With Jabra Stealth you can just leave your smartphone in your pocket and still Siri and Google Now will always be available at your fingertips. Just tap the dedicated button on the headset to remotely activate and engage with Siri or Google Now from your smartphone.

## Premium Sound - No Noise!

The headset features the latest, most advanced sound enhancement technologies. Noise Blackout™ reduces background noise from your conversations and together with HD voice, you are ensured of crystal clear conversations at both ends of the call.

## **Superior Comfort**

There's a completely new comfort experience with Jabra Stealth. The headset is significantly smaller and lighter and the weight of the headset is perfectly balanced in your ear. It's so discreet and comfortable that you'll hardly realise you're wearing it.



## **REASONS TO CHOOSE THE JABRA STEALTH**

- Smartphone voice control button
- Noise blackout & HD voice\*
- Lightweight design & Ultimate Comfort Eargels



<sup>\*</sup> Network dependent

# 1 connecting

## CONNECT TO MOBILE DEVICE

- 1. Turn the headset on.
- 2. Press and hold (3 secs) the answer/ end button until the Bluetooth indicator flashes blue and pairing mode is announced in the headset. Follow the voice-quided instructions.



#### CONNECT TO MOBILE DEVICE (USING NFC)

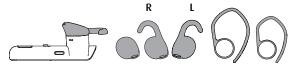
- 1. Ensure that NFC is enabled on your mobile device.
- 2. Slowly slide the NFC zone of the headset against the NFC zone of the mobile device until a connection is confirmed.



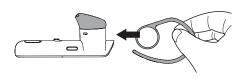
# 2 WEARING

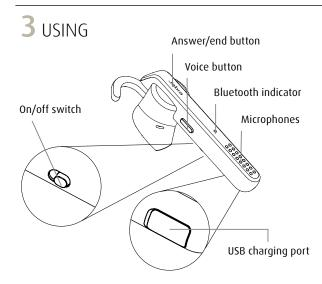
The headset can be worn on the left or right ear. Additional eargels and earhooks available in the pack.





#### ATTACHING THE EARHOOK





Y. O	On/off	Slide the <b>on/off</b> switch
	Answer/end call	Tap the answer/end button
	Reject call	Press and hold (1 sec) the answer/ end button
	Redial last number	Double-tap the <b>answer/end</b> button when not on a call
	Activate voice controls (phone dependant)	Tap the <b>voice</b> button
	Speaker volume	Use the volume controls on the connected mobile device

### DID YOU KNOW?

The Jabra Assist app can help you locate your headset using GPS tracking. Download the Jabra Assist App now for your Android™ or iOS device.

### **CHARGE THE HEADSET**

Pull back the charging cover to expose the USB charging port. It takes approx. 2 hours to fully charge the battery.

## FEATURES AND SPECIFICATIONS

- Smartphone voice control button for remote activation of Siri / Google Now
- Noise blackout dual microphone technology reduces background noise
- HD Voice\* for high definition sound quality
- NFC\*\* for easy pairing
- Stream music, podcasts or GPS directions
- Up to 6 hours talk time

\* Network dependent \*\*Device dependent

### FREEPHONE CUSTOMER SUPPORT NUMBERS:

Belgique/Belgie Denmark Deutschland France Italy Nederland

Phone: 00800 722 52272 Phone: 702 52272 Phone: 0800 1826756 Phone: 0800 900325 Phone: 800 786532

Phone: 0800 0223039

E-mail: support.fr@jabra.com E-mail: support.no@jabra.com E-mail: support.de@jabra.com E-mail: support.fr@jabra.com E-mail: support.it@jabra.com E-mail: support.nl@jabra.com

Norway Polska Russia Sweden UK

Phone: 800 61272 Phone: 0801 800 550 Phone: 8 495 660 71 51 Phone: 020792522 Phone: 0800 0327026 International Phone: 00800 722 52272 E-mail: support.no@jabra.com E-mail: support.pl@jabra.com E-mail: support.ru@jabra.com E-mail: support.no@jabra.com E-mail: support.uk@jabra.com E-mail: support.uk@jabra.com